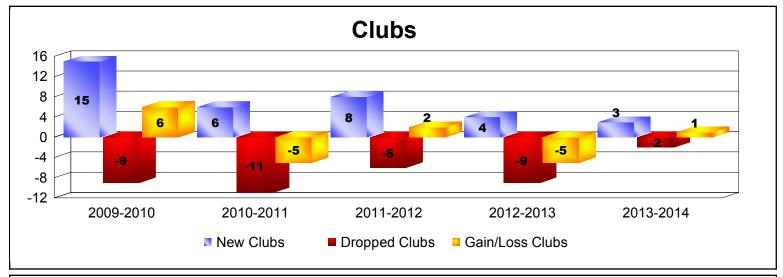
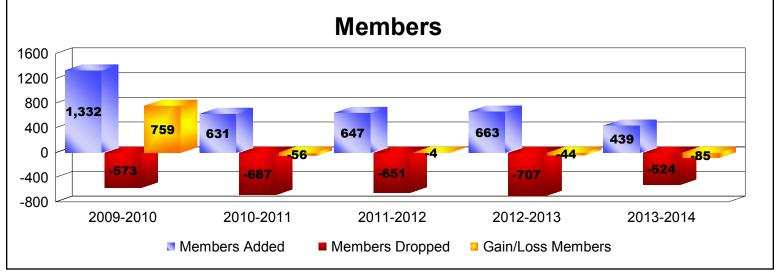
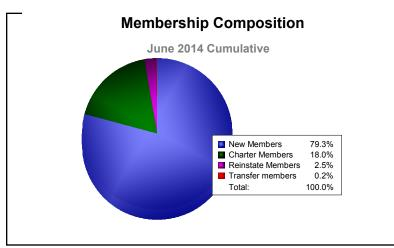
District 322 D

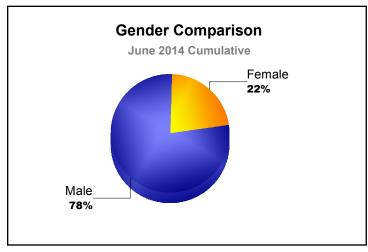
As of June 2014 Cumulative

Year	New Clubs	Dropped Clubs	Gain/ Loss Clubs	New Members	Charter Members	Reinstate Members	Transfer Members	Total Member Added	Total Members Dropped	Gain/ Loss Members
2009-2010	15	-9	6	741	411	176	4	1332	-573	759
2010-2011	6	-11	-5	391	151	87	2	631	-687	-56
2011-2012	8	-6	2	408	175	61	3	647	-651	-4
2012-2013	4	-9	-5	413	134	114	2	663	-707	-44
2013-2014	3	-2	1	348	79	11	1	439	-524	-85
Average	7	-7	0	460	190	90	2	742	-628	114









MBR0065 Page 1 of 1 9/2/2014 12:30:26PM